
The PBIS Tier Two Handbook: A Comprehensive Guide for Implementing Tier Two Interventions in Schools



The PBIS Tier Two Handbook: A Practical Approach to Implementing Targeted Interventions by Jessica Hannigan

4.4 out of 5

Language : English

File size : 9415 KB

Text-to-Speech : Enabled

Screen Reader : Supported

Enhanced typesetting : Enabled

Word Wise : Enabled

Print length : 197 pages



This comprehensive handbook provides a step-by-step guide for implementing Tier Two interventions in schools. It includes information on identifying students who need Tier Two support, developing and implementing effective Tier Two interventions, and monitoring and evaluating the effectiveness of Tier Two interventions.

Identifying Students Who Need Tier Two Support

The first step in implementing Tier Two interventions is to identify students who need Tier Two support. This can be done using a variety of methods, such as:

Screening data

- Classroom observations
- Teacher referrals
- Parent concerns

Once students have been identified as needing Tier Two support, they should be placed in a Tier Two intervention group. Tier Two intervention groups are typically small, with 6-10 students per group. The groups meet regularly, typically once or twice per week, for 30-60 minutes each session.

Developing and Implementing Effective Tier Two Interventions

The next step in implementing Tier Two interventions is to develop and implement effective Tier Two interventions. Tier Two interventions should be:

- Evidence-based
- Targeted to the specific needs of the students in the group
- Delivered by trained staff
- Monitored and evaluated regularly

There are a variety of different Tier Two interventions that can be used, such as:

- Social skills groups
- Academic tutoring
- Behavioral interventions
- Tier Two Behavior Plans

Tier Two Referral

The specific Tier Two interventions that are used will depend on the individual needs of the students in the group.

Monitoring and Evaluating the Effectiveness of Tier Two Interventions


The final step in implementing Tier Two interventions is to monitor and evaluate the effectiveness of the interventions. This can be done using a variety of methods, such as:

- Student progress monitoring
- Teacher feedback
- Parent feedback
- Tier Two Universal Screening
- Tier Two Data
- Tier Two Behavior Intervention Plan (BIP)

The information gathered from monitoring and evaluation can be used to make necessary adjustments to the Tier Two interventions. This will ensure that the interventions are effective and meeting the needs of the students.

The PBIS Tier Two Handbook is a comprehensive guide for implementing Tier Two interventions in schools. This handbook provides a step-by-step guide for identifying students who need Tier Two support, developing and implementing effective Tier Two interventions, and monitoring and evaluating the effectiveness of Tier Two interventions.

By following the steps outlined in this handbook, schools can implement effective Tier Two interventions that will help students succeed.



The PBIS Tier Two Handbook: A Practical Approach to Implementing Targeted Interventions by Jessica Hannigan

4.4 out of 5

Language : English

File size : 9415 KB

Text-to-Speech : Enabled

Screen Reader : Supported


Enhanced typesetting : Enabled

Word Wise : Enabled

Print length




: 197 pages



The Proven Step Plan To Stop Picky Eating, Solve Feeding Problems, And Expand Your Child's Food Repertoire

Picky eating is a common challenge for parents and children alike. It can be frustrating for parents who want their children to eat a...



The Diabetics Menu: Your Low Carb Options

If you're living with diabetes, you may be wondering what your low-carb options are. This article will provide you with a comprehensive diabetics menu that includes a wide...